PMEX UPDATE



WTI

77.50



SELL Entry Stoploss **Take Profit** 78.5 - 78.1 79.13 77 - 76.58

The scrip is somehow risky, if it breaks the 78.10 (200 DMA) level then it will go up to 79.70. The RSI resides at 44.

GOLD	RISK
1,993.20	0.65%

Entry Stoploss Take Profit 1988 - 1991 1,981.2 2000 - 2003

BUY

The scrip is trading above its 200 DMA. The RSI resides at 58.

PIT DOES	PLATINU	M LEW RISK
EN :	928 8	0.33%

BUY **Take Profit** Entry Stoploss 922.8 - 925.45 920.88 935 - 938

The scrip is trading above its 50 DMA. The RSI resides at 57.

COPPER	LEW RISK HIGH			
3.81	0.11%			

BUY Take Profit Entry Stoploss 3.798 - 3.8055 3.77 3.8263 - 3.8292

The scrip is trading below its 200 DMA. The RSI resides at 66.

DOW	MERCH	BUY				
DOW	RISK PIEK	Entry Stoploss Ta		Take Profit		
35,235	0.03%	35120 - 35180	35,001	35330 - 35430		

The index is trading above its 50 DMA. The RSI resides at 70.



BRENT

81.97



Entry Stoploss 82.7 - 82.41 83.31

SELL

Take Profit 81.4 - 81.2

The scrip is somehow risky, if it breaks the 82.41 (200 DMA) level then it will go up to 83.40. The RSI resides at 44.



GAS 2.90



SELL Entry Stoploss Take Profit 2.945 - 2.93 2.99 2.866 - 2.853

The scrip is trading below its 50 MA (4-hourly). The RSI resides at 41.



SILVER 23.82

0.85%

BUY Entry Stoploss 23.7 - 23.75 23.52

SELL

Take Profit 24 - 24.054

The scrip is trading above its 200 DMA. The RSI resides at 59.



COTTON

80.44

-1.05%

Entry 81.3 - 80.9

Stoploss Take Profit 81.58 79.9 - 79.8

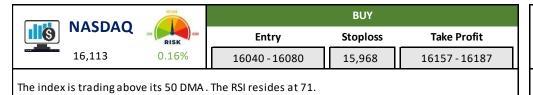
The scrip is trading below its 200DMA. The RSI resides at 54.

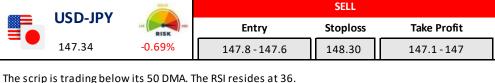
The index is trading above its 50 DMA. The RSI resides at 70.

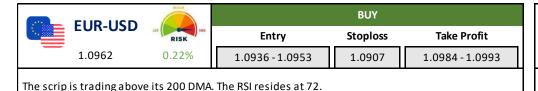
BUY **S&P 500 Stoploss** Take Profit Entry 4,565 0.06% 4550 - 4560 4,533 4580 - 4590

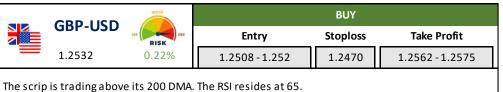
PMEX UPDATE











Major Headlines

Oil rebound rally cools; OPEC cuts, Fed minutes in focus

Oil prices fell slightly in Asian trade on Tuesday after rebounding sharply over the past three sessions, as over production cuts by major suppliers kept sentiment muted. Crude prices had surged a cumulative \$5 a barrel in the past three sessions after tumbling to four month lows in the prior week see more...

Gold holds recent gains as Fed uncertainty persists

Gold prices steadied on Thursday, but paused a recent recovery rally after stronger-than-expected U.S. retail sales The USD/JPY pair remains under some selling pressure for the data brewed some uncertainty over the path of U.S. monetary policy. The yellow metal fell slightly on Wednesday after two straight days of strong gains, as the dollar recovered see more...

Dow futures steady, Zoom adds 1.1% after earnings results

US stock futures traded within a tight range during Monday's evening deals, following moderate gains among major anticipation of more Federal Reserve cues and speculation benchmark averages as lower yields boosted tech behemoths ahead of key Nvidia earnings later in the session. By 6:30 pm ET (11:30 pm GMT) Dow Jones Futures and S&P 500 Futures were flat while Nasdag 100 Futures ticked 0.1% higher. In extended deals, Zoom Video Communications see more...

> USD/JPY drops to its lowest level since October, seems GBP/USD extends gains toward 11-week highs, trades near vulnerable near 148.00 mark

fourth straight day on Tuesday – also marking the fifth day of a negative move in the previous six – and drops to its lowest level since October 4 during the Asian see more...

EUR/USD stands tall near its highest level since August, around mid-1.0900s

The EUR/USD pair enters a bullish consolidation phase during the Asian session on Tuesday and oscillates in a narrow trading band just below mid-1.0900s, or its highest level since August 14 touched the previous day. The US Dollar (USD) remains depressed near its lowest in more than two months in the wake of growing see more...

1.2530

GBP/USD continues to trade higher for the third consecutive session, reinforced by the Bank of England (BoE) Governor Andrew Bailey's speech at the Henry Plumb Memorial Lecture on Monday. see more...

ECONOMIC CALENDAR

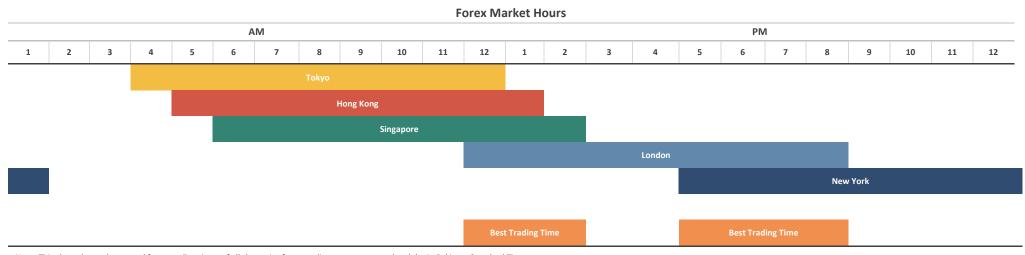


Event	Dates	Time	Currency	Importance	Actual	Forecast	Previous
Existing Home Sales (Oct)	21-Nov-23	8:00 PM	USD	High Volatility		3.90M	3.96M
Existing Home Sales	21-Nov-23	8:00 PM	USD	High Volatility			3.96M
FOMC Meeting Minutes	22-Nov-23	12:00 AM	USD	High Volatility			
FOMC Meeting Minutes	22-Nov-23	5:30 AM	USD	High Volatility			
Autumn Forecast Statement	22-Nov-23	3:00 PM	GBP	High Volatility			
Core Durable Goods Orders (MoM) (Oct)	22-Nov-23	6:30 PM	USD	High Volatility		0.10%	0.50%
Initial Jobless Claims	22-Nov-23	6:30 PM	USD	High Volatility		225K	231K
Crude Oil Inventories	22-Nov-23	8:30 PM	USD	High Volatility			3.600M
FOMC Meeting Minutes	23-Nov-23	12:00 AM	USD	High Volatility			
S&P Global Services PMI (Nov)	24-Nov-23	7:45 PM	USD	High Volatility		50.3	50.6

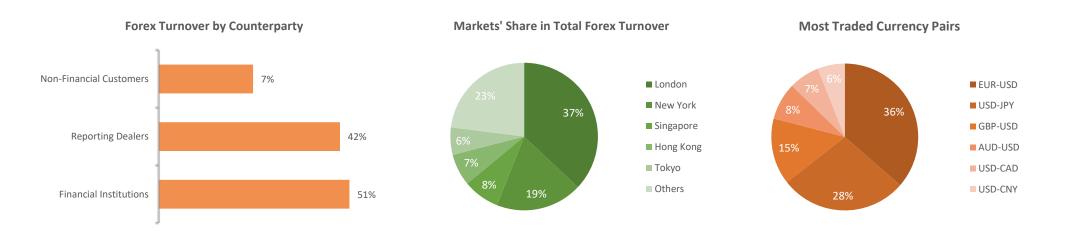
Source: Investing.com

FOREX MARKETS' STATISTICS





Note: This chart shows the normal forex trading times of all the major forex trading centers across the globe in Pakistan Standard Time.



Sources: ACPL Research, Forexmarkethours, Dailyfx, Ig

DISCLAIMER

This report has been prepared by Abbasi and Company (Private) Limited and is provided for information purposes only. Abbasi and Company (Private) Limited (ACPL) is engaged in brokerage business of commodities futures in Pakistan and to provide the trading/ execution facility on Pakistan Mercantile Exchange (PMEX). There is risk of loss in trading in derivatives (futures). The author, directors and other employees of Abbasi and Company (Private) Limited and its affiliates cannot be held responsible for any loss in trading. Futures; futures on margin carries a high level of risk and may not be suitable for all investors. The high degree of leverage can work against the investor/ traders. Before deciding to invest in Commodity derivatives, you should carefully consider your investment objectives, level of experience, and risk appetite. The possibility exists that you could sustain a loss of some or all of your initial investment and therefore you should not invest money that you cannot afford to lose. You should be aware of all the risks associated with futures trading in commodities and other financial products. We take no responsibility for any loss made in investment on any instruments through us. In any event Abbasi and Company (Private) Limited, its affiliates, agents will not be liable to anyone for any loss made or action taken for investment/ trading. Abbasi and Company (Private) Limited, its affiliates, directors and employees cannot be held responsible for any loss in trading due to any problem in connectivity; failure of system; technical problem in the software or any other reason whatever.

All the reports/ recommendations/ trading calls/ opinions are advisory in nature and contains the opinions of the author, which are not to be construed as investment advices. The author, directors and other employees of Abbasi and Company (Private) Limited and its affiliates cannot be held responsible for the accuracy of the information presented herein or for the results of the positions taken based on the opinion

Derivatives trading involve substantial risk. The valuation of the underlying may fluctuate, and as a result, clients may lose their entire original investment. In no event should the content of this research report be construed as an express or an implied promise, guarantee or implication by, or from, Abbasi and Company (Private) Limited that you will profit or that losses can, or will be, limited in any manner whatsoever. Past results are no indication of future performance. The information provided in this report is intended solely for informative purposes and is obtained from sources believed to be reliable. Information is in no way guaranteed. No guarantee of any kind is implied or possible where projections of future conditions are attempted. Investments in securities market are subject to market risks, read all the related documents carefully before investing.

All rights reserved by Abbasi and Company (Private) Limited. This report or any portion hereof may not be reproduced, distributed, or published by any person for any purpose whatsoever. Nor can it be sent to a third party without prior consent of Abbasi and Company (Private) Limited. Action could be taken for unauthorized reproduction, distribution, or publication.

The research analyst, primarily involved in the preparation of this report, certifies that (1) the views expressed in this report accurately reflect his/her personal views about the subject commodity/index /currency pair and (2) no part of his/her compensation was, is or will be directly or indirectly related to the specific recommendations or views expressed in this report.

DISCLOSURE

Following exchange rates are used to convert investment and profit values:

- USD/PKR: 285.97
- JPY/PKR: 1.92

To arrive at our Target Price, Abbasi & Company (Private) Limited uses following methods:

- Technical Analysis
- Fundamental Analysis

Furthermore, profit and returns are inclusive of all expenses including PMEX Fee, ACPL Fee & Sales Tax

RESEARCH DISSEMINATION POLICY

Abbasi & Company (Private) Limited endeavors to make all reasonable efforts to disseminate research to all eligible clients in a timely manner through either physical or electronic distribution such as email, fax mail etc. Nevertheless, all clients may not receive the material at the same time.

PREPARED BY

Haroon Abdul Razzaq Phone: (+92) 42 38302028 Ext: 116

Email: haroon@abbasiandcompany.com

RESEARCH DEPARTMENT

6 - Shadman, Lahore Phone: (+92) 42 38302028; Ext: 116, 117 Email: research@abbasiandcompany.com web: www.abbasiandcompany.com

HEAD OFFICE

6 - Shadman, Lahore Phone: (+92) 42 38302028 Email: support@abbasiandcompany.com web: www.abbasiandcompany.com